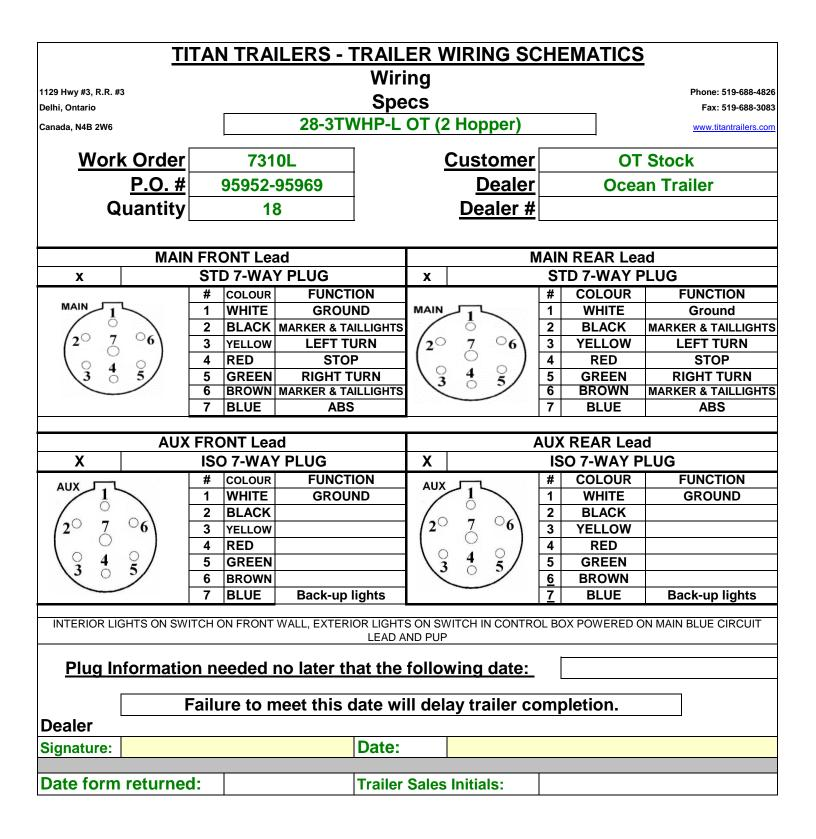
		,			Quote	11	-Apr-24
					New Order	16	-Apr-24
TRAIL	ERS INC.				FINAL		•
Strength Thro	ugh Innovation				Revision		
28-3TW	HP-L OT	r (2 Hopper) Ref# 722	2 <i>7L</i>		Nevision		
CUSTOMER A					W/O#	7	310L
					DATE:	23	-Apr-24
B-TRAIN LEA	D	SPIF 12: B-Train		ORDE	R STATUS	Final t	o approve
CUSTOMER NAM	E	OT Stock		PO #	95952-95969	File #	
ADDRESS		1st release: 6 units			DRAWING#	SEE PU	Р
CITY		2nd release: 6 units			CONTACT		
PROV/PC STAT	E/ZIP		DEALER	Ocean 1	railer		
PHONE			SHIP VIA	FOB De	lhi, ON		
FAX			SALESMAN	Will Tuc	ker		
DEPOSIT REQUIF	PED		OI	FICE USE		1	
<b>UTY =</b> SERIAL NUMBE	<b>18</b> R/S	SET(S)			(MAY CHANGE, MUST BE CO	NFIRMED AT TIME	of order)
BASE MODEL		28-3TWHP-L OT (2 Hopper)	STYLE S	Straight			See Pup
PANEL CONF		UBP, 4-14" ELD Panels, 12" V1 Top Panel v					
OVERALL LENG			OVERALL \				
OVERALL HEIG		143-1/2" approx 8 18" BOLT IN	SIDE HEIG	HT	82-3/8"		
KING PIN LOCA		Alum Coupler Assembly w/Steel wear plate	(3" dror	n) - Set @	48" High		
	_1\	PRIMARY			or STEERS		
NUMBER OF AX	LES	3					
AXLES		Intraax-Tapered Spindle					Note 6
AXLE TRACK		77"					
SUSPENSION		Intraax AAL 23K See axle layout					
LOCATION OF S		10 Stud, Dura-Light Hub/Centrifuse Drum					
DISC WHEEL SI		8.25 x 22.5					
RIMS		ALUM LVL Outer/Inner					
	Brand	Goodyear					
	Size	11R22.5 - 41.5 dia					
TIRES	Tread	Marathon RSS					
	Ply	16					
OVERALL HEIG	Quantity	12					
(From Ground)		143-1/2" a	approx				
AXLE LAYOU	т	FRONT-Prim-60-Prim-60	)-Prim	1-27-R	EAR	Sub(1)	

20-3111	HP-L OT (2	nopper,		7227L	J		Pg.2		
	IER NAME:		OT Stock						
PO #	95952-95969	File #		S/N	Pg 3	W/O#	7310L	T	
		1					Note#	PRICING	
DIL SEALS		To suit axle							
UBRICANTS		Oil 80W-90							
BRAKES	ABS	2S2M						In Base	
	Slack Adj./Caliper	Haldex Aut	to					In Base	
	Cam Enclos	All Axles &	c/w dust shields					In Base	
LIFT KITS		None							
LIFT CONTROL	_S	None							
FRAME WIDTH		48"							
REAR BUMPER	2	None							
FIRE CARRIER		None							
ANDING GEA	R	-	1-G8-17 (Alum LG,	5 YR maintena	nce free. 10 Y	'R warrantv)		1	
NTERIOR	Angle	30 degrees			, -, -, -, -, -, -, -, -, -, -, -, -,	, <b>, ,</b> ,		1	
SLOPE	Material	All TW Pan							
WALL DIVIDER	S FOR HOPPER		ition (TW Panel/Ve	nted)					
HOPPER KNO	CKRAIL/VIBRATOR	Manual kno	•	incuj					
HOPPER DOOF	R SIZE						3		
	ROPERATOR		22"W x 22"L (double doors) Dual crank direct drive (roadside/curbside)						
TARP HEADER				side/curbside/			8		
TARP BASKET		9" rise Froi							
TARP-See Tarp		None							
MUD FLAPS	Style		hel's Side Roll tarp (	Irison installed	I). Rolls open	to Curbside.			
NOD I LAI S	Location	Titan Black				(A)			
PAINT-			ng gear, (2) behind	Axle 1, (2) be	hind Axle 2, (	4) at rear	7b		
Paint Form	Frame	Natural Alu							
	Suspension	Titan Black	(						
	Rims or Disc	Aluminum							
LIGHTS (LED s	tandard)		nkrs. Sides: (3) mk						
			krs at top, (9) 4" ro				2, 4		
			r lights per side, fo						
	LIGHTS' OPTION #2	Add High i	Iount Brake lights						
	Catwalk	Flat HP style	e, 12" grating front &	rear, approx 30"	down from to	p of sidewall			
	J-Ladder-Front	Roadside							
ACCESS	J-Ladder-Rear	Roadside							
	Steps-Hopper Slope	Front to Re	ear-centerline of tra	ailer					
	Steps-Front-Ins	Offset step	s to roadside & on	inside of road	Iside wall at	front			
	Steps-Rear-Ins	Offset step	s to roadside & on	inside of road	Iside wall at	rear			
ENDERS		None - See	Note				7a	See Pup	

28-3TW	HP-L OT	(2 Hopper)	Ref#	7227L			Pg.3	
CUSTOME		OT St		- // .				
PO #	95952-959			S/N	Pg 3	W/O#	7310L	
ADDITIONAL								PRICING
1) Aluminum I	-ittn vvneei (	FWALX700XL00)						
2 a) Install Int	erior Lights,	(1) per hopper compartment	. Wired to	switch on Fron	t Wall powe	ered by Blue		
on STD p	olug.	· · · · · · · · · · · · · · · · · · ·				-		
b) Install (1	) Work Light	at each hopper door. Wired	I to switch i	in control box p	owered by	Blue on		
STD plug	g.							
c) Add (1) p	pair of Back-	up lights in lightbar, located	inside of o	uter (3) cluster	each side (	4-3-4).		
Wired to	Blue on ISO	plug.						
<ol><li>Hopper gro</li></ol>	und clearand	ce will be approximately: 25"						
			if truck has	s 49" fifth whee	l height			
4) Install LED								
		nale Quick Connect Couple	r in control	box from press	sure protect	ted air tank.		
6) Add TireMa	aax Pro Tire	Inflation system to all axles.						See Pup
		the set for damage of four damage	C					
		vithout fenders as fender opt	tion will be	decided / wee	ks prior to o	JC date and		
	nted via revis	sion. es 1 & 2 will hang off of fend	oroboioo					
b) Mudhaps	s benina Axie	es i & 2 will hang off of fend	er choice					
8) Honner dog	or cranks to h	be bolt-on to allow for future	ontion of c	hanging to Mic	hel's electr	ic doors		
UNIT #	PO #	LEAD VIN'S:	UNIT #	PO #	LEA	D VIN'S:		
1	95952	2TVHP2839SD000492	11	95962	2TVHP28	338SD000502		
2	95953	2TVHP2830SD000493	12	95963	2TVHP28	33XSD000503		
3	95954	2TVHP2832SD000494	13	95964	2TVHP28	331SD000504		
4	95955	2TVHP2834SD000495	14	95965	2TVHP28	333SD000505		
5	95956	2TVHP2836SD000496	15	95966	2TVHP28	335SD000506		
6	95957	2TVHP2838SD000497	16	95967		337SD000507		
7	95958	2TVHP283XSD000498	17	95968		339SD000508		
8	95959	2TVHP2831SD000499	18	95969	2TVHP28	330SD000509		
9	95960	2TVHP2834SD000500						
10	95961	2TVHP2836SD000501						
Any applicable	e Federal or	Provincial Taxes are not inc	luded.					
D.4.7.5								1
DATE:	23-	Apr-24				Sub Total (3)		
SUBMITTED By						Sub Total (2) Sub Total (1)		
Signature			r	Date		TOTAL PRICE P	FR UNIT	
Accepted By:								
Signature						TOTAL COST		
0 -		Sk 4/17/2	2024					
						NET COST	CAD\$	See Pup

	TITAN TRAILERS										
	PAINT COLOUR & CODE FORM										
CUSTOMER		OT Stock	TITAN WORK ORDER #	7310L							
			DEALER WORK ORDER #								
DEALER		Ocean Trailer	PURCHASE ORDER #								
			UNITS IF APPLICABLE	18							
TRAILER TYPE			28-3TWHP-L OT (2 Hopper)								
		PAINT COLOUR	PRODUCT NAME	PAINT CODE							
Bo	ody	Natural	None	None							
Fra	me	Natural	None	None							
Runnin	ig Gear	Black	Titan	None							
If paint colours	s are Titan Re	d. Black or Silver please enter Tit	tan under product name & no code	s required.							
	*15 5	· Deinted Thinwell treilers will									
	^IF Full		I be painted underneath same as be painted prior to going to paint								
			be painted prior to going to paint	•							
All Thinwall Tr	ailers that hav	e Body left Natural will receive si	lver air tanks & silver upper coupler	8							
*Dealer or Cu	stomer must s	upply Titan Trailers with required	paint codes, product name, colour	and a							
		o Toned Painted Trailers* must	have additional detailed written spe	cifications							
entered above	).										
Paint Chip	Required		NO								
		• •									
		Comp	lete Form in Full								
Dealer S	Signature										
	ate										
Paint I	nformation	needed by this date									
		*Failure to meet this	s date will delay trailer comp	letion*							
		RS WILL NOT BE RESPO	ONSIBLE FOR INCORREC	T PAINT SPECIFICATIONS							
	Office	Use Only									
		es Department	Date								
Sign											
C.gri			I								
	o										
Last Updated	24-May-06										



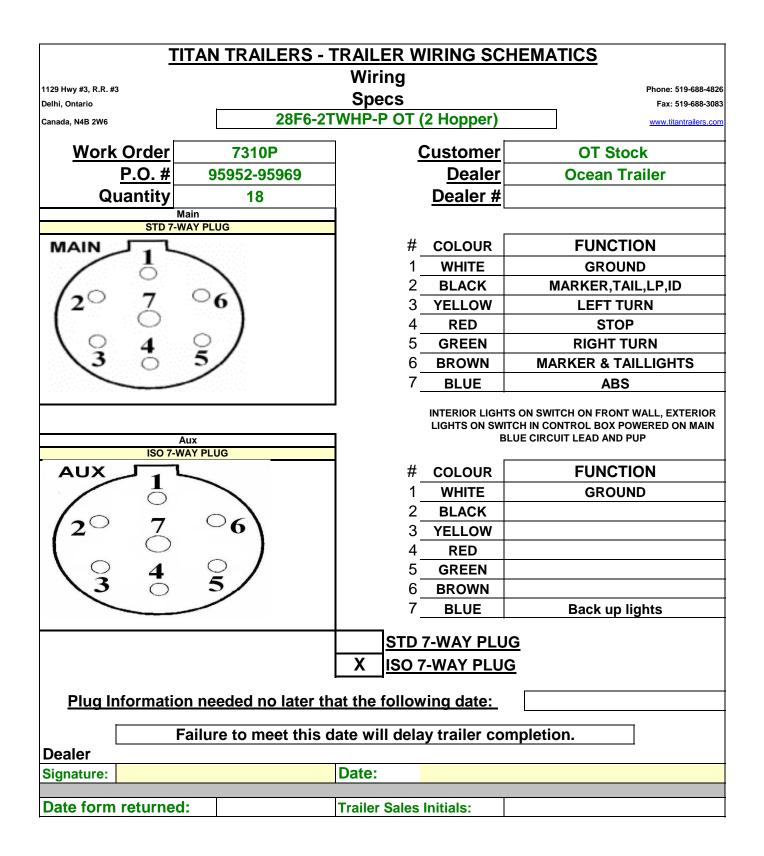
Titan Trailers Inc. Manual Michel's Side Roll (Latchplate) Tarp Form											
		Trailer I	-		<u>, , , , , , , , , , , , , , , , , , , </u>						
Work Order #	7310L	Ref #	7227L	Traile	er Type	28-3TV	VHP-L OT	(2 Hopper)			
Customer Name	OT Sto	De	ealer		ean Trailer						
Trailer Length	28' Trailer V	Vidth 102	" Nominal	Tarp H	leaders	9" ri	ise Fron	t & Rear			
Tarp Info											
Rolls Open To	Curbs	•									
Tarp Colour B	lack	Extra Tarp Wi	NC ith X	-	YE	S	QTY				
Tarp Material	Vinyl X	NO X		'ES		OR	Mesh				
*QTY & location of drain holes	will be determined by	trailer design	as per Triso	n's reco	ommendat	ion. Std	size is 2"	x 2" mesh.*			
Latchplate Location	Roadside		atchplate			egrated	Latch Pla	te (hoppers)			
	*Latch plates fo	r tarps to be st		o trailers							
Michel's Flip Rele	ease Tarp Stop	5									
Tarp Return	Michel's (	Cable Retur	n								
Tarp Crank Location	n F	lear									
	*Cranking from front is not recommended for trailers that have 24" std catwalk* *Tarp crank length will be determined by location* *Holder for tarp crank is to be either fully welded or bolted so it won't pull out of trailer*										
2) Ad	1) Trison installed Trison/Michol's tarp. Trison to use Michol's bardware										
Customer Signature			Da	te							

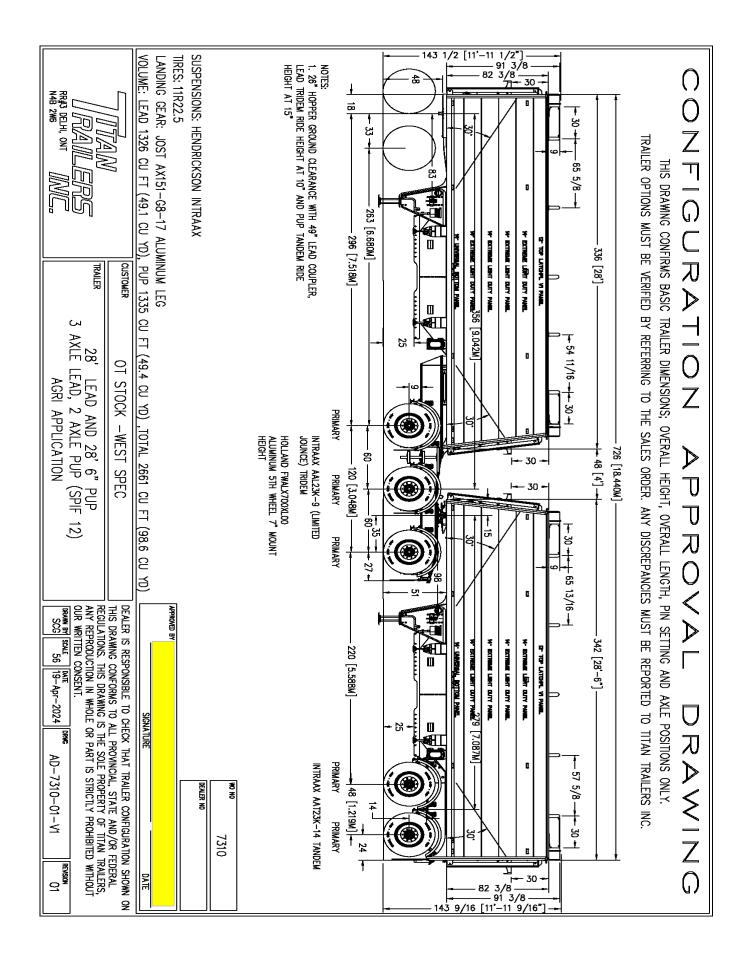
						Quote	11	-Apr-24
						New Order	16	-Apr-24
TRAIL	ERS INC.					FINAL		•
Strength Thro	ugh Innovation							
						Revision		
28F6-2T	WHP-P	ОТ (2 Но	pper) Ref# 72	27P				
CUSTOMER A			Agri-Products			W/O#	7	310P
						DATE:	23	-Apr-24
<b>B-TRAIN PUP</b>	)		SPIF 12: B-Train		ORD	ER STATUS	Final t	o approve
CUSTOMER NAM	=	OT Stock			PO #	95952-95969	File #	
ADDRESS	E	1st release: 6	unite		PU#	DRAWING#	AD-7310	L01_V1
CITY		2nd release: 6		CONTACT	AD-1310	-01-11		
						DEALER		,
PROV/PC STATE	ROV/PC STATE/ZIP <b>3rd release: 6 units</b>							railer
PHONE	IONE							hi, ON
FAX			1			SALESMAN	Will Tuc	ker
DEPOSIT REQUIR	ED	No		O	FFICE USI	E		
Qty =		SET(S)				(MAY CHANGE, MUST BE CO	NFIRMED AT TIME	,
SERIAL NUMBE	R/S	Pg 3			Nu a lauk t			PRICING
BASE MODEL PANEL CONFI			<u>P OT (2 Hopper)</u> .D Panels, 12" V1 Top Panel w		Straight	cholate Roadsi	de	
OVERALL LENG		28' 6"		OVERALL V		102" Nominal		
OVERALL HEIGI		143-1/2" appro	ox	SIDE HEIGH		82-3/8"		
KING PIN LOCA	TION	15" BOLT IN		·				
UPPER COUPLE	ER	Alum Coupler						
	1.50		PRIMARY 2		LIFT	or STEERS		
NUMBER OF AX AXLES	LES	Intra	ax-Tapered Spindle					Note 6
AXLE TRACK		intre	77"	-				
SUSPENSION			Intraax AAT 23K	-				
LOCATION OF S	SPREADS		See axle layout					
HUB & DRUM AS		10 Stud, Dura	a-Light Hub/Centrifuse Drum					
DISC WHEEL SI	ZE		8.25 x 22.5	<u> </u>				
RIMS	Drand	ALU	JM LVL Outer/Inner	<u> </u>				
	Brand Size	1	Goodyear 1R22.5 - 41.5 dia	<u> </u>				
TIRES	Tread	•	Marathon RSS					
	Ply		16	1				
	Quantity		8					
OVERALL HEIGI (From Ground)	HT		4 4 2 4 10					
(From Ground)			143-1/2" :	<sup>x</sup> 0144			Sub(1)	
AXLE LAYOU	Т		FRONT-Prim-48-Pr	i <b>m-24-F</b>	REAR		Sub(1)	

	TWHP-P OT	(2 порре		7227P	J		Pg.2		
	IER NAME:		OT Stock						
PO #	95952-95969	File #		S/N	Pg 3	W/O #	7310P		
OIL SEALS		<u> </u>					Note#	PRICING	
LUBRICANTS		To suit axle	S						
	400	Oil 80W-90							
BRAKES	ABS	2S1M							
	Slack Adj./Caliper	Haldex Auto	)						
	Cam Enclos	All Axles &	c/w dust shields						
LIFT KITS		None							
LIFT CONTRO		None							
FRAME WIDTH		47-1/4"							
REAR BUMPE	R	None							
TIRE CARRIEF	२	None							
LANDING GEA	R	Jost: AX151	-G8-17 (Alum LG,	5 YR maintenar	nce free, 10	(R warranty)			
INTERIOR	Angle	30 degrees							
SLOPE	Material	All TW Pane	els						
WALL DIVIDER	S FOR HOPPER	Yes: 1 posit	tion (TW Panel/Ve	nted)					
HOPPER KNC	CKRAIL/VIBRATOR	Manual kno		,					
HOPPER DOO	R SIZE		22"W x 22"L (double doors)						
HOPPER DOO	ROPERATOR		2 8						
TARP HEADER	۲	Dual crank direct drive (roadside/curbside) 9" rise Front & Rear							
TARP BASKET	-	None							
TARP-See Tar	p Form		el's Side Roll tarp (	Trison installed	Rolls open	to Curbside			
MUD FLAPS	Style	Titan Black		moonmotalica					
	Location		ig gear, (4) at rear						
PAINT-	Frame	Natural Alur							
Paint Form	Suspension		innum						
	Rims or Disc	Titan Black							
LIGHTS (LED s		Aluminum	krs. Sides: (3) mk	ra (includos m	dturn)				
	standardy		krs at top, (9) 4" r	•	•		1,3,5		
	LIGHTS' OPTION #		lights per side, fo	-		ottom	1,0,0		
	LIGHTS' OPTION #		ount Brake lights						
	Catwalk		12" grating front &				1		
	J-Ladder-Front		, 12" grating front &	rear, approx 30"	down from to	op of sidewall			
	J-Ladder-Rear	Roadside							
ACCESS	Steps-Hopper Slope	Roadside		- 11					
			ar-centerline of tra				+		
	Steps-Front-Ins		s to roadside & or				<u> </u>		
	Steps-Rear-Ins		s to roadside & or	inside of road	side wall at	rear			
FENDERS		None - See	Note				7		

	WHP-P OT (			7227P			Pg.3	
CUSTOMER PO #	8 NAME: 95952-95969	File #	T Stock	S/N	Pg 3	W/O#	7310P	
-	SPECIFICATIONS			0,11	. 90			PRICING
	erior Lights, (1) per		ment. Wired to s	witch on Front	Wall power	ed by Blue		
on STD p	lug.					-		
b) Install (1)	Work Light at eac	h hopper door. V	Vired to switch ir	n control box po	wered by Bl	ue on		
STD plug								
	air of Back-up light	s in lightbar, loca	ated inside of ou	ter (3) cluster e	ach side (4-	3-4).		
	Blue on ISO plug.							
	und clearance will b		r: 25" @ 51" fifth	wheel height				
	light in control box.							
	to a 3/8" female Q				re protected	d air tank.		
	r lights down the fac			f (8).				
	ax Pro Tire Inflation			··· · <u>-</u> ·				
	e drawn without fe	nders as fender	option will be de	cided 7 weeks	prior to QC	date and		
implemente	ed via revision.							
)     a a a a a a a	n anaplia ta ha ha li	on to allow for f	ture entire of -	anging to Mi-L	l'a alcotri -	dooro		
	or cranks to be bolt-		iture option of cr	hanging to Mich	el s electric	doors		
9) Bolt on D-ri UNIT #	ngs at rear in light t PO #		AD VIN'S:		PUP VIN			
1	95952		2839SD000492		VHP2828SI			
2	95952		2830SD000492 2830SD000493		VHP282XSI			
3	95953		2832SD000493		VHP2821SI			
4	95955		2834SD000494		VHP2823SI			
5	95956		2836SD000495		VHP2825SI			
6	95957		2838SD000497		VHP2827SI			
7	95958		283XSD000498		VHP2829SI			
8	95959		2831SD000499		VHP2820SI			
9	95960		2834SD000500		VHP2822SI			
10	95961		2836SD000501		VHP2824SI			
11	95962		2838SD000502		VHP2820SI			
12	95963		283XSD000503		VHP2822SI			
13	95964	2TVHP2	2831SD000504	2T	VHP2824SI	000522		
14	95965	2TVHP2	2833SD000505		VHP2826SI			
15	95966	2TVHP2	2835SD000506	2T	VHP2828SI	D000524		
16	95967	2TVHP2	2837SD000507	2T	VHP282XSI	D000525		
17	95968	2TVHP2	2839SD000508	2T	VHP2821SI	D000526		
18	95969		2830SD000509	2T	VHP2823SI	D000527		
	e Federal or Provinc	cial Taxes are no	ot included.					
DATE:	23-Apr-24					Sub Total (3)		
SUBMITTED						Sub Total (2)		
By						Sub Total (1)		
Signature			Date			TOTAL PRICE PE		
Accepted By:							_	
Signature		Sk 4/1	7/2024			TOTAL COST	-	
		SK 4/1	1/2024			NET COST	CAD\$	
							CHD9	

TITAN TRAILERS											
		PAINT CO	LOUR & CODE FORM								
CUSTOMER		OT Stock	TITAN WORK ORDER #		7310P						
	<b></b>	DEALER WORK ORDER #									
DEALER		Ocean Trailer PURCHASE ORDER #									
		UNITS IF APPLICABLE 18									
RAILER TYPE			28F6-2TWHP-P OT (2 Hopper)								
		PAINT COLOUR	PRODUCT NAME		PAINT CODE						
Bod		Natural	None		None						
Fram	-	Natural	None		None						
Running	Gear	Black	Titan		None						
	*IF Fu	Illy Painted, Thinwall trailers will	be painted underneath same as	frame & ru	Inning gear*						
Dealer or Cust	ilers that ha	& axles will not I ve Body left Natural will receive silv supply Titan Trailers with required	be painted prior to going to pain ver air tanks & silver upper coupler paint codes, product name, colour nave additional detailed written spe	t. s and a	Inning gear*						
Dealer or Cust DRY sample of entered above.	ilers that ha comer must paint. All T	& axles will not I ve Body left Natural will receive silv supply Titan Trailers with required	be painted prior to going to pain ver air tanks & silver upper coupler paint codes, product name, colour	t. s and a	Inning gear*						
Dealer or Cust DRY sample of entered above.	ilers that ha comer must paint. All T	& axles will not I ve Body left Natural will receive silv supply Titan Trailers with required wo Toned Painted Trailers* must h	be painted prior to going to pain ver air tanks & silver upper coupler paint codes, product name, colour nave additional detailed written spe	t. s and a	inning gear*						
Dealer or Cust DRY sample of entered above.	ilers that ha comer must paint. All T Required	& axles will not I ve Body left Natural will receive silv supply Titan Trailers with required wo Toned Painted Trailers* must h	be painted prior to going to pain ver air tanks & silver upper coupler paint codes, product name, colour nave additional detailed written spec NO	t. s and a	inning gear*						
Dealer or Cust DRY sample of entered above. Paint Chip I	illers that ha comer must paint. All T Required	& axles will not I ve Body left Natural will receive silv supply Titan Trailers with required wo Toned Painted Trailers* must h	be painted prior to going to pain ver air tanks & silver upper coupler paint codes, product name, colour nave additional detailed written spec NO	t. s and a	inning gear*						
*Dealer or Cust DRY sample of entered above. Paint Chip I Dealer Sig	illers that ha comer must paint. All T Required	& axles will not I ve Body left Natural will receive silv supply Titan Trailers with required wo Toned Painted Trailers* must h Comp	be painted prior to going to pain ver air tanks & silver upper coupler paint codes, product name, colour nave additional detailed written spec NO	t. s and a cifications	inning gear*						
Dealer or Cust DRY sample of entered above. Paint Chip I Dealer Sig Date Paint Ir	illers that ha comer must paint. All T Required gnature €	& axles will not i ve Body left Natural will receive silv supply Titan Trailers with required wo Toned Painted Trailers* must h <b>Comp</b> n needed by this date *Failure to meet this	be painted prior to going to pain ver air tanks & silver upper coupler paint codes, product name, colour nave additional detailed written spec NO	t. s and a cifications							
Dealer or Cust DRY sample of entered above. Paint Chip I Dealer Sig Date Paint Ir	illers that ha comer must paint. All T Required gnature €	& axles will not i ve Body left Natural will receive silv supply Titan Trailers with required wo Toned Painted Trailers* must h <b>Comp</b> n needed by this date *Failure to meet this	be painted prior to going to pain ver air tanks & silver upper coupler paint codes, product name, colour nave additional detailed written spec NO lete Form in Full	t. s and a cifications							
Dealer or Cust DRY sample of entered above. Paint Chip I Dealer Sig Date Paint Ir	ilers that ha comer must paint. All T Required gnature anformatio NTRAIL	& axles will not i ve Body left Natural will receive silv supply Titan Trailers with required wo Toned Painted Trailers* must h <b>Comp</b> n needed by this date *Failure to meet this ERS WILL NOT BE RESPO	be painted prior to going to pain ver air tanks & silver upper coupler paint codes, product name, colour nave additional detailed written spec NO lete Form in Full	t. s and a cifications							
Dealer or Cust DRY sample of entered above. Paint Chip I Dealer Sig Date Paint Ir	illers that ha comer must paint. All T Required gnature e nformatio <b>AN TRAIL</b> <u>Offic Trailer Sa</u>	& axles will not I ve Body left Natural will receive silv supply Titan Trailers with required j wo Toned Painted Trailers* must h Comp n needed by this date *Failure to meet this ERS WILL NOT BE RESPO	be painted prior to going to pain ver air tanks & silver upper coupler paint codes, product name, colour nave additional detailed written spec NO lete Form in Full	t. s and a cifications							
Dealer or Cust DRY sample of entered above. Paint Chip I Dealer Sig Date Paint Ir	illers that ha comer must paint. All T Required gnature e nformatio <b>AN TRAIL</b> <u>Offic Trailer Sa</u>	& axles will not i ve Body left Natural will receive silv supply Titan Trailers with required wo Toned Painted Trailers* must h <b>Comp</b> n needed by this date *Failure to meet this ERS WILL NOT BE RESPO	be painted prior to going to pain ver air tanks & silver upper coupler paint codes, product name, colour have additional detailed written species NO lete Form in Full s date will delay trailer comp DNSIBLE FOR INCORREC	t. s and a cifications							
Dealer or Cust DRY sample of entered above. Paint Chip I Dealer Sig Date Paint Ir	illers that ha comer must paint. All T Required gnature e nformatio <b>AN TRAIL</b> <u>Offic Trailer Sa</u>	& axles will not i ve Body left Natural will receive silv supply Titan Trailers with required wo Toned Painted Trailers* must h <b>Comp</b> n needed by this date *Failure to meet this ERS WILL NOT BE RESPO	be painted prior to going to pain ver air tanks & silver upper coupler paint codes, product name, colour have additional detailed written species NO lete Form in Full s date will delay trailer comp DNSIBLE FOR INCORREC	t. s and a cifications							





Titan Trailers Inc. Manual Michel's Side Roll (Latchplate) Tarp Form											
				Traile		-		<u> </u>			
Work Order #		7	310P	Ref #	72	27P	Trail	er Type	28F6-21	ГШНР-Р (	OT (2 Hopper)
Customer Name		OT Stoc	:k		De	aler		00	ean Trai	er	
Trailer Length	28'	6"	Trailer W	/idth	102" N	lominal	Tarp	Headers	9" r	ise Fror	nt & Rear
Tarp Info											
Rolls Open To			Curbsi	de							
Tarp Colour	Bla	ack		Extra Tar	p Width	NO X		YE	S	QTY	
Tarp Material			Vinyl X	DI NO	)	es Requi Y	ired ES	- (	DR	Mesh	
*QTY & location of drain	holes	will be de	etermined by t	railer des	ign as p	er Trison	n's reco	ommendati	on. Std	size is 2"	x 2" mesh.*
Latchplate Locatio	on		Roadside			hplate S			egrated	Latch Pla	ate (hoppers)
		*	Latch plates for			welded to	trailers	*			
Michel's Flip	Relea	ase Tar	p Stop		атү 5						
Tarp Return			Michel's C	able R	eturn						
Tarp Crank Location       Front         *Cranking from front is not recommended for trailers that have 24" std catwalk*         *Tarp crank length will be determined by location*         *Holder for tarp crank is to be either fully welded or bolted so it won't pull out of trailer*											
	2) Add i	n installe nternal fl	d Trison/Miche ap	el's tarp.	Trison to	o use Mic		ardware.			